

### WANTS VS. NEEDS ACTIVITY

Subject: Basic Money Management

Grade Level: K-3

Time: 10 minutes

Materials: • 1 copy of Wants vs. Needs cards

• 1 - 2 Fly swatters for option 3

**PREPARATION** Print 1 copy of the Wants vs. Needs cards

### **OPTION 1: WANTS VS. NEEDS, WHOLE CLASS SHOUT OUT**

### **PREPARATION**

Print 1 copy of the Wants vs Needs cards.

### **INSTRUCTIONS**

- **1.** Start by talking about the difference between a want and a need. You may want to give a few examples to clarify the concept for students.
- **2.** Get out the Wants vs. Needs cards. Tell students that they need to tell you whether each item is a want or a need. You could do this in many ways including:
  - Having students say the answer out loud.
  - Have students give a thumbs up/thumbs down or other hand signal.
  - Designate one side of the room as the "wants side" and the other side be the "needs side". Students will go to the appropriate side for each card.
- 3. Close by discussing how to prioritize spending and the consequences of buying wants first.

### **OPTION 2: WANTS VS. NEEDS, GROUP SORT**

### **PREPARATION**

Print 1 copy of the Wants vs Needs cards per group.

### **INSTRUCTIONS**

- **1.** Start by talking about the difference between a want and a need. You may want to give a few examples to clarify the concept for students.
- **2.** Pass out the Wants vs. Needs cards. Tell students that they need to work together to separate the cards into a want pile and a need pile.
- 3. Close by discussing how to prioritize spending and the consequences of buying wants first.

### **OPTION 3: WANTS VS. NEEDS, FLY SWATTER**

### **PREPARATION**

Print 1 copy of the Wants vs. Needs cards and tape them up across a board or wall.

### **INSTRUCTIONS**

- **1.** Start by talking about the difference between a want and a need. You may want to give a few examples to clarify the concept for students.
- **2.** Get students into one or two lines and give the first person in line a fly swatter. When you say either "Want" or "Need" students will run up to the board and swat a picture that is either a want or a need.
- 3. Close by discussing how to prioritize spending and the consequences of buying wants first.

For other great resources on basic money management, please visit www.roguecu.org/learn.

# FOOD



# WATER



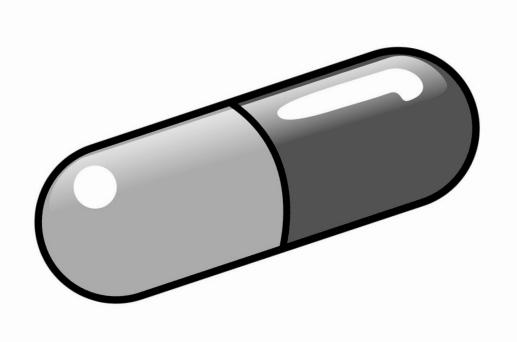
# SHOES



## SOAP



## MEDICINE



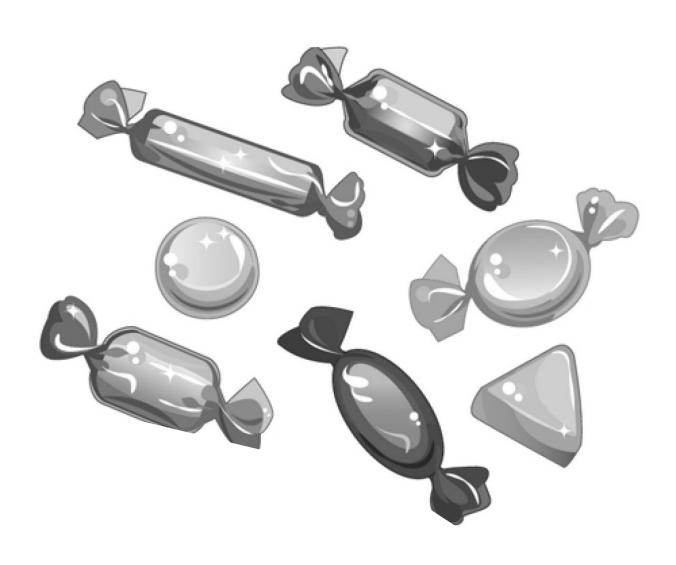
## SHELTER



## SCHOL



# CANDY




## CLOTHING



### VIDEO GAMES



### PETS



# BIKE



# BASKETBALL



# CUPCAKE




## NECKLACE



## TELEVISION



# FOOD



## WATER



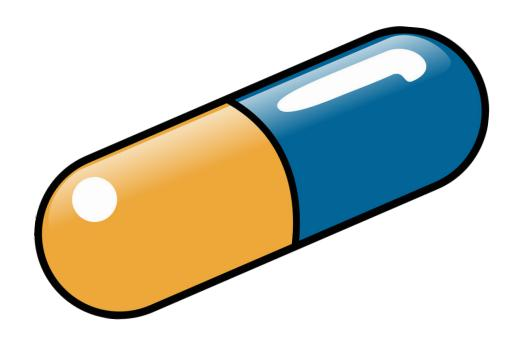
# SHOES



# SOAP



## MEDICINE



## SHELTER




## SCHOL



## CANDY



## CLOTHING



### VIDEO GAMES



### PETS



# BIKE



# BASKETBALL



# CUPCAKE



## NECKLACE



## TELEVISION

